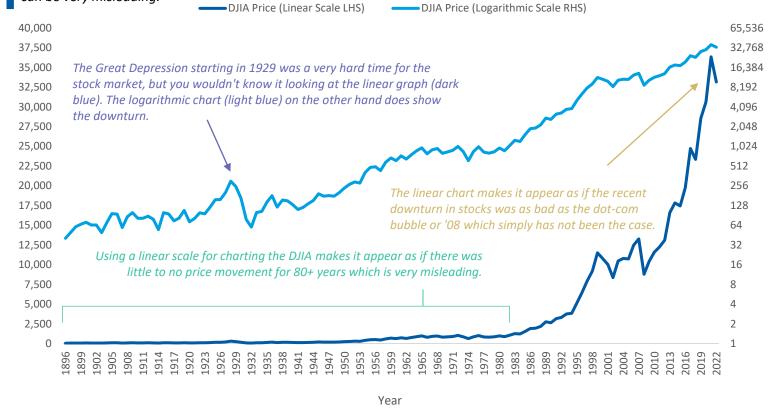
# The Balog Group at Morgan Stanley

### Charts of the Week - 05/22/2023

### 126 Years of the Dow Jones Industrial Average:

Despite the fact that both of these lines represent the exact same data set, they look dramatically different based on the Y-Axis used. When measuring something that grows in a compounding way over very long spans of time, a linear scaled chart can be very misleading.




Source: S&P Global



Anouchka Balog, CFP® Financial Advisor



Rita Kikawa Portfolio Associate



Christopher Mullery, CRPC®
Business Development Director



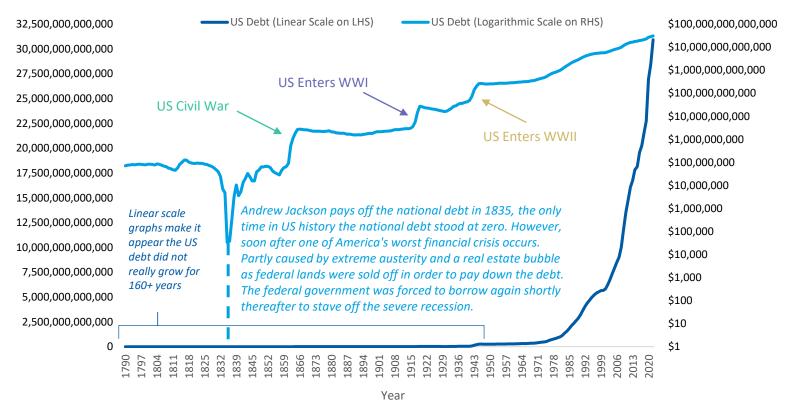
Steven Anderson, CFA® CFP® Portfolio Management Assoc.

# The Balog Group at Morgan Stanley

### Charts of the Week - 05/22/2023 [continued]

#### 232 Years of United States Debt:

If we wanted to shock clients and strike fear, we would use a linear scale of the US Debt levels. However, as seen with the stock market, using a linear scale for a long-dated compounded data set can be very misleading. Logarithmic scales removes the impact of inflation, allowing us to see periods where abnormally high growth actually existed. In the last 10 years our debt has grown at an annualized rate of 6.8% which is higher than the 232 year annualized growth rate of 5.76%. But by looking at the dark blue line you'd think the growth in the last 10yrs would've been a lot higher. Surely this can still be an issue, we're not trying to belittle the debt problem, but we wanted to give another perspective as often times news outlets misrepresent data in order to over dramatize.



Source: US Treasury



Anouchka Balog, CFP® Financial Advisor



Rita Kikawa Portfolio Associate



Christopher Mullery, CRPC® Business Development Director



Steven Anderson, CFA® CFP® Portfolio Management Assoc.

#### Sources:

- 1. S&P Global
- 2. Treasury.gov

Disclosures

Morgan Stanley Wealth Management is the trade name of Morgan Stanley Smith Barney LLC, a registered broker-dealer in the United States

This material has been prepared for informational purposes only. The views expressed herein are those of the author and do not necessarily reflect the views of Morgan Stanley Wealth Management or its affiliates. All opinions are subject to change without notice. Neither the information provided nor any opinion expressed constitutes a solicitation for the purchase or sale of any security.

Please note that the URL(s) or hyperlink(s) in this material is not to a Morgan Stanley Smith Barney LLC website. It was created, operated and maintained by a different entity. Morgan Stanley Smith Barney LLC is not implying an affiliation, sponsorship, endorsement with/of the third party or that any monitoring is being done by Morgan Stanley of any information contained within the linked site; nor do we guarantee its accuracy or completeness. Morgan Stanley is not responsible for the information contained on the third party web site or the use of or inability to use such site.

Information contained herein has been obtained from sources considered to be reliable, but we do not guarantee their accuracy or completeness.

Past performance is no guarantee of future results.

The appropriateness of a particular investment or strategy will depend on an investor's individual circumstances and objectives. Principal value and return of an investment will fluctuate with changes in market conditions.

Investors should carefully consider the investment objectives and risks as well as charges and expenses of a mutual fund before investing. To obtain a prospectus, contact your Financial Advisor or visit the fund company's website. The prospectus contains this and other important information about the mutual fund. Read the prospectus carefully before investing.

Asset allocation and diversification do not guarantee a profit or protect against a loss in a declining financial market.

Morgan Stanley Smith Barney LLC ("Morgan Stanley"), its affiliates and Morgan Stanley Financial Advisors or Private Wealth Advisors do not provide tax or legal advice. Clients should consult their tax advisor for matters involving taxation and tax planning and their attorney for matters involving trust and estate planning and other legal matters.

The Standard & Poor's (S&P) 500 Index tracks the performance of 500 widely held, large-capitalization US stocks. An investment cannot be made directly in a market index.

Bonds are subject to interest rate risk. When interest rates rise, bond prices fall; generally the longer a bond's maturity, the more sensitive it is to this risk. Bonds may also be subject to call risk, which is the risk that the issuer will redeem the debt at its option, fully or partially, before the scheduled maturity date. The market value of debt instruments may fluctuate, and proceeds from sales prior to maturity may be more or less than the amount originally invested or the maturity value due to changes in market conditions or changes in the credit quality of the issuer. Bonds are subject to the credit risk of the issuer. This is the risk that the issuer might be unable to make interest and/or principal payments on a timely basis. Bonds are also subject to reinvestment risk, which is the risk that principal and/or interest payments from a given investment may be reinvested at a lower interest rate.

Investment, insurance and annuity products offered through Morgan Stanley Smith Barney LLC are: NOT FDIC INSURED | MAY LOSE VALUE | NOT BANK GUARANTEED | NOT A BANK DEPOSIT | NOT INSURED BY ANY FEDERAL GOVERNMENT AGENCY

Anouchka Balog Securities Agent: AL, AR, AZ, CA, CO, CT, FL, GA, HI, ID, IL, IN, LA, MA, MD, ME, MI, MO, MT, NC, NE, NJ, NM, NV, NY, OH, OR, PA, SC, TN, TX, UT, VA, WA, WI:

Investment Advisor Representative; General Securities Representative; Managed Futures

NMLS#: 1282780

CA Insurance License #: 0A87150

28202 Cabot Road, Suite 500 Laguna Niguel, CA 92677 Direct: 949 365 5306

Morgan Stanley Smith Barney LLC. Member SIPC.

CRC# 5694563 05/2023